





HIGHLIGHTS



Average price increase in markets in which the Group operates: **electricity +109% / gas +157%**



Growth in revenues by **56%** Increase in gross margin by **17%** EBITDA increases by **16%**



Increase in energy generated by 87% globally*



245 MW of installed capacity (+9%)



Supply points stand at **387k** (-25%)



Energy supplied of **13 TWh** (-15%)

% compared to FY 2021



Key figures

Operating income

EBITDA

Consolidated profit/loss

Net financial debt

Group treasury

Production

Energy supply points

Energy supplied

Pipeline

2022 2,633 millones de € 54.1 millones de € 7.8 millones de € 368 millones de € 291 millones de € 375 GWh 387 miles de PS 13.1 TWh 1,415

мw





PV El Toconal (Toledo) 5 MWp

2

Key consolidated financial figures

Balance Sheet

Assets	2022
Non-current assets	596,772
Current assets	720,038
Total assets	1.316,810

Liabilities	2022
Net equity	135,773
Non-current liabilities	645,249
Current liabilities	645,249
Total liabilities	1.316,810

Income Statement

Profit and loss account	2022
Operating income	1,043,789
Gross Margin	143,817
EBITDA	54,142
EBIT	32,293
Result before tax	12,574
Consolidated financial year result	7,768
Net Resutl attributed to the parent company	3,539
Figures in thousands of Euros.	

Figures in thousands of Euros.

Pipeline:



	2	Connection 225 MW	11	323 MW	Construction 26 MW	245 MW		1,415	MW
C+-	200	Connection							
Ea	rly	Grid	Environmental	Backlog	Under	Operation		TOTAL	

Installed capacity:

Installed capacity (MW)	2022	%	2021	%	Var. (%)
Spain	133	55%	114	51%	17
France	12	5%	12	5%	0
Poland	34	14%	34	15%	0
Panama*	66	27%	66	29%	0
Total	245	100%	226	100%	9

*Audax has a 30% stake

Production:

Production (GWh)	2022	%	2021	%	Var. (%)
Spain	160	43%	94	47%	70
France	28	7%	28	14%	1
Poland	70	19%	78	39%	-10
Panama*	117	31%	0	0%	n.a.
Total	375	100%	200	100%	87

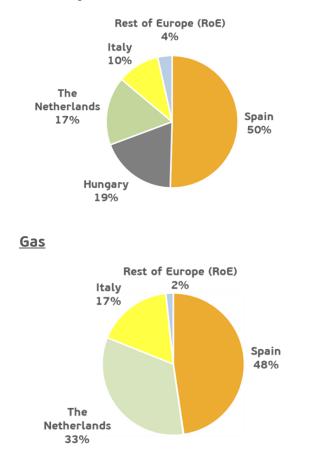
*Audax has a 30% stake



Supply points by country



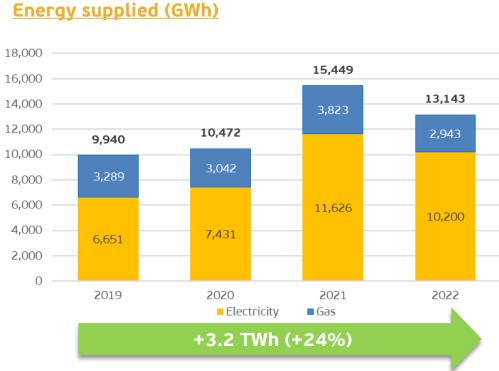
Electricity



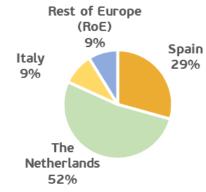


Energy supplied by country

Electricity









Non-Financial Information Statement*

Environmental indicator	Social indica	Governance indicators		
GHG Emissions (Greenhouse Gases) Emissions have decreased compared to the previous year. The result of scope 1 emissions were 17,73 tCO ₂ eq and scope 2 emissions were $28,99 tCO_2$ eq. As part of the commitment to the fight against climate change, scope 1 emissions are offset with	Energy Energy consumption has increased compared to 2021 (1,472.86 MWh), due to the inclusion of the consumption of wind and photovoltaic farms.	Workforce by gender The Group has closed the year 2022 with a total of 787 employees, with a representation of 61% female and 39% male representation in the Group.	2 787 Male (39%)	Customer Service The Group has received 9,224 complaints from its customers, the volume has decreased by 65% compared to
guarantees of origin certified by the United Nations.	Water	Group.	Female (61%)	2021.
Taxonomy CAPEX The Group's eligible activities are wind and photovoltaic 34%	1,242 m ³ of water have been consumed, 22% more than the previous year.	Training Audax has given a total of 14,366 hours of training and has invested	Gender pay gap The Group's global salary gap is 30.1% (44.1%	Woman in management During this year, 2 women baye
 generation, in line with the company's corporate strategy. 66% of the Group's investments were allocated to the generation activity. Generation investments Other investments 	Waste More than 63 tons of waste have been managed, 5 of hazardous waste.	 €90,860.53 in training. Main Courses: Compliance Electricity Pricing Construction Languages 	in managers, -0.1% in middle management and 11.4% in the others).	become part of senior management. Now the representation of woman is a 50%.

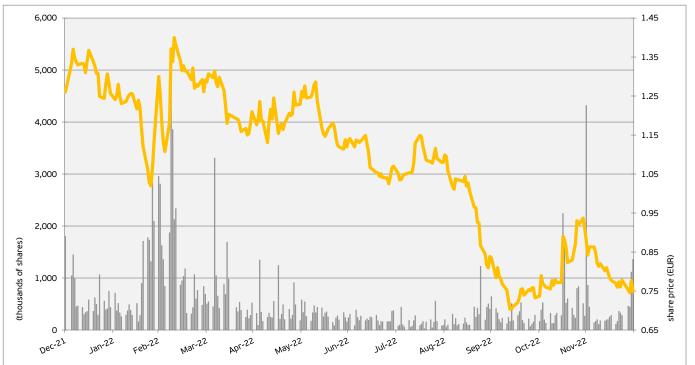


ESG Ratings and social media

ESG Ratings				
EthiFinance				
Audax in soci	Audax in social media			
38.733 followers	1.224 posts	72 interactions		
 in 18.261 followers 2.512 followers 2.228 followers 6.798 followers 8.934 followers 	 355 posts 312 tweets 241 posts 261 posts 55 videos 	 3 webcast with investors 52 information requests to social media 17 press releases 		

Stock Exchange information





About Audax Renovables

- The Group is the result of the merger by absorption between Audax Renovables, S.A. and its parent company, Audax Energía, S.A., which gave rise to an integrated energy group with 100% renewable generation.
- Audax focuses its activities on the generation of 100% renewable energy, as well as the supply of electricity and gas.
- Founded in the year 2000, in 2003 Audax Renovables became listed on the secondary market of the Barcelona Stock Exchange, and in 2007 its shares were included in the SIBE (integrated stock exchange system) of the Madrid Stock Exchange. Currently, it is listed on the Spanish Continuous Market under the ticker ADX.MC, and has been incorporated to the IBEX SMALL CAP® index since March 23rd 2020.
- As a leading utility Group in the SME segment in Spain, Audax Renovables guarantees efficient supply of energy retailed through a process of vertical integration with the renewable energy generation branch, has a robust financial position and is ready to be at the forefront of the energy transition in the European market.
- The Group runs a portfolio of operating wind farms of 157 MW in Spain, France, Poland and Panama and 88 MWp of photovoltaic projects in Spain. In addition, it has under construction 26 MWp in photovoltaic projects, and has a photovoltaic portfolio of 1,144 MWp in various stages of development located in Spain, Portugal and Italy.
- Audax Renovables, in its activity of supplying electricity and gas, is present in Spain, Portugal, Italy, Germany, Poland, the Netherlands and Hungary, adding more than 387 thousand customers.

For more information, please visit <u>www.audaxrenovables.com</u> / <u>www.audaxrenovables.es</u>

Investor relations: investor.relations@audaxrenovables.com



AUDAX RENOVABLES

www.audaxrenovables.com www.audaxrenovables.es

audax renovables